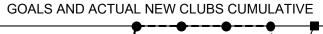
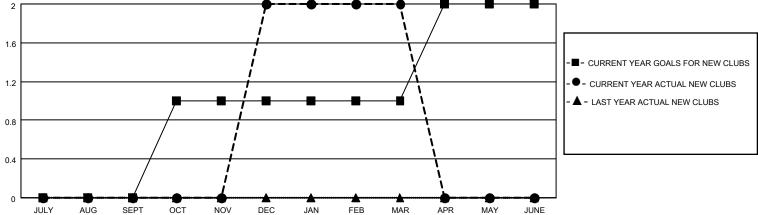
## MONTHLY MEMBERSHIP PROGRESS REPORT

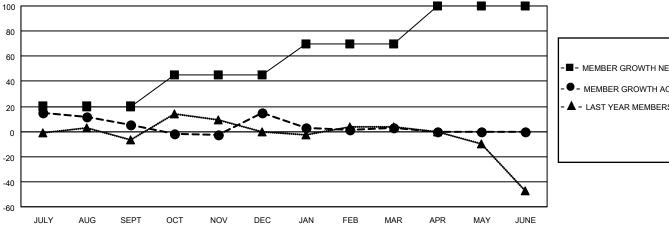
**LOCATION GEORGIA** District 18 I Results as of: 3/31/2021

| Clubs RESULTS FOR 2020-2021 |   |   |   | Members RESULTS FOR 2020-2021 |    |    |    |
|-----------------------------|---|---|---|-------------------------------|----|----|----|
|                             |   |   |   |                               |    |    |    |
| JULY/AUG/SEPT               | 0 | 0 | 0 | JULY/AUG/SEPT                 | 20 | 48 | 41 |
| OCT/NOV/DEC                 | 1 | 2 | 0 | OCT/NOV/DEC                   | 25 | 85 | 71 |
| JAN/FEB/MAR                 | 0 | 0 | 1 | JAN/FEB/MAR                   | 25 | 26 | 37 |
| APR/MAY/JUNE                | 1 | 0 | 0 | APR/MAY/JUNE                  | 30 | 0  | 0  |









- MEMBER GROWTH ACTUAL

- LAST YEAR MEMBERSHIP ACTUAL

| DROPPED CLUBS: 1 |     | 29 CLUBS OF 55 ADDED 1 OR MORE<br>NEW MEMBERS |
|------------------|-----|---|
| DROPPED MEMBERS  |     |   |
| DECEASED         | 30  | CLICK HERE FOR CUMULATIVE                     |
| CLUB CANCELLED   | 2   | MEMBERSHIP DATA                               |
| OTHER            | 117 |   |
| TOTAL            | 149 |   |

| GENDER DISTRIBUTION |              |  |  |  |
|---------------------|--------------|--|--|--|
| MALE                | 666 (60.33%) |  |  |  |
| FEMALE              | 438 (39.67%) |  |  |  |

TOTAL FAMILY UNIT MEMBERS 271 141